


SAIKI CITY: SUMO WRESTLER

Saiki City is our **Sister City** in Japan!

This means we share a very special friendship with the city and have lots in common. Similar to Gladstone, Saiki City loves its sport!

There is a famous sumo wrestler from Saiki City called **Yoshikaze Masatsugu**.




Yoshikaze achieved the third highest sumo wrestler rank, sekiwake, in January 2016.

He has won many challenges against strong opponents including those with the highest sumo wrestler ranking, *yokozuna*.



MAKE YOUR OWN SUMO

 Take one piece of pink paper – this is the body and head of the sumo



 Thread one pipe cleaner through the holes at the top and fold to make arms

 Thread another pipe cleaner through the holes at the bottom and fold to make legs






• Glue the white cardboard sumo to the back of the pink piece, covering the pipe cleaners

• Fold a white tissue in half to create a triangle

• Glue all three corners to the middle of the pink sumo, creating the *Mawashi*









HROSHIMA: ORIGAMI

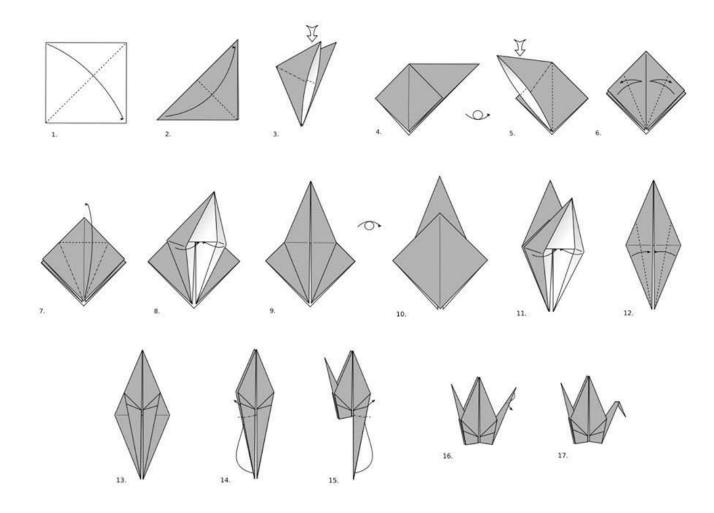
Origami is the ancient Japanese tradition of folding paper to create new shapes.

Hiroshima is the **centre for peace** in Japan. Every year, thousands of people travel to Hiroshima to leave origami paper cranes at the **Hiroshima Children's Peace Monument**.

There is a legend that says if you can make one thousand paper cranes you will be granted a wish.

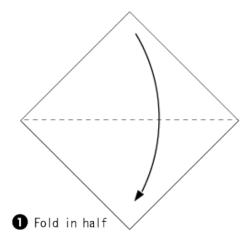


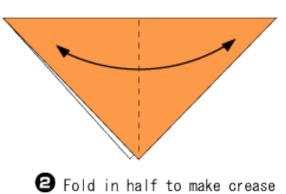
MAKE YOUR OWN CRANE (ADVANCED)

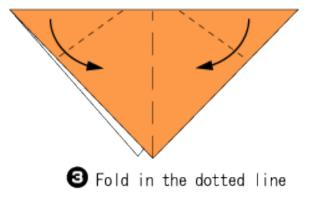


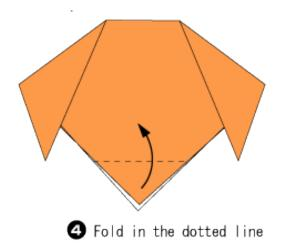


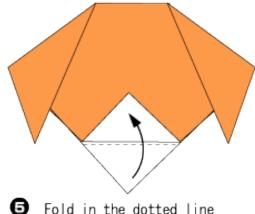
MAKE YOUR OWN DOG (BEGINNER)















Fold in the dotted line



OSAKA: SUSHI

Osaka was once the **centre for rice trade** during the **Edo period** (between 1603 and 1868).

Today, Osaka is known as **Tenka no Daidokoro** – the nation's kitchen. There are many gourmet restaurants in the city.

The most famous dish served in Osaka is **okonomiyaki**, a savoury Japanese pancake.








MAKE YOUR OWN COTTON BALL SUSHI

• Take two cotton balls

- Cut the tape approximately 8cm in length and stick the two cotton balls to the tape
- Wrap the cotton balls in the tape to create a sushi roll



 Glue pieces of felt to the visible end of each cotton ball to create your sushi filling









KUMAMOTO: KIMONO & HAPPI-COATS


Kumamoto is fast becoming the **fashion capital of Japan**. In this city, you can buy traditional and contemporary Japanese fashion.

Kimonos and Happi-coats are traditional Japanese garments.

Pronounced "**Kim-in-o**" it means "a thing to wear". Kimono are traditionally worn by women and are wrapped around the body with the left side always over the right and secured by a sash called an **obi**.



Shorter sleeved happi-coats are traditionally worn by men.





TRY ON OUR KIMONO & HAPPI-COATS

- Please line up and wait until there is a free Kimono or Happi-coat for you
- Put your arms through the sleeves like a jacket and wrap the extra material around your middle. Remember to wrap it so the left side goes over the right
- Finally, secure the material with an obi (sash) by tying it at the back
- Don't forget to help others and say "THANK YOU!" or "ARIGATOU" (Thank-you in Japanese)



TOKYO: POKÉMON CARD DESIGN

Tokyo is the **centre for popular culture** in Japan.

Pokémon was created by **Stoshi Tajiri**. Tajiri was born in Tokyo's suburbs where he would catch insects and tadpoles. He was inspired by his childhood to create the Pokémon creatures.

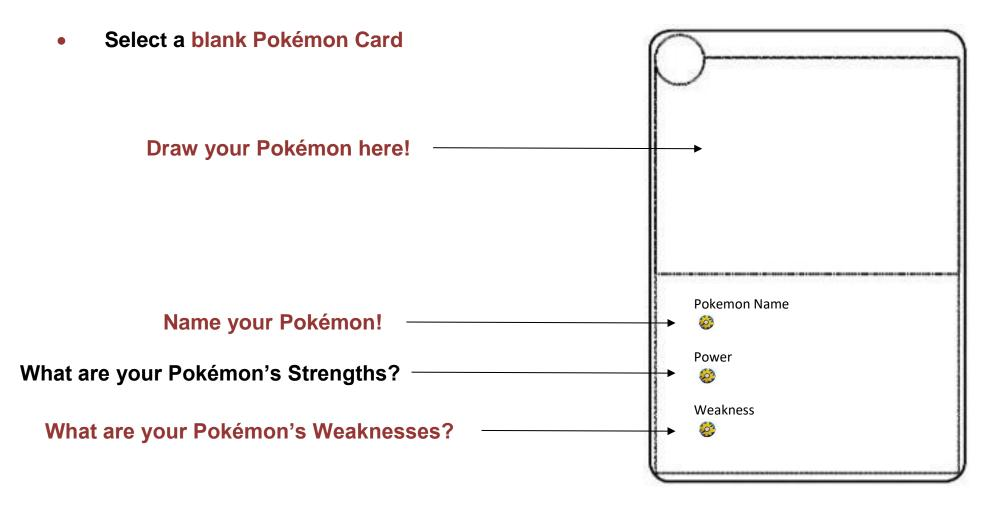
In 1998, the first Pokémon Centre Store was opened in Tokyo.

 \cap

O



DESIGN YOUR OWN POKÉMON CARD





KYOTO: EMA VOTIVE TABLETS

Kyoto is famous for its many **Shinto Shrines**. These shrines can be found in every city and town in Japan. They hold **sacred objects** and are very spiritual places.

When people visit these shrines, they can leave **special tablets or plaques** called **Ema**. On one side of the tablet there is usually a picture.

On the other side of the tablet you can write a wish!








CREATE YOUR OWN EMA VOTIVE TABLET

Select a blank Ema Votive Tablet

Paste some different shapes on one side of the tablet






• Write or draw your wish on the back

• Tie string through the top of the tablet







JAPANESE LUNAR NEW YEAR

There are **twelve animals** in the Japanese Zodiac Calendar. Rat, bull, tiger, rabbit, dragon, snake, horse, sheep, monkey, rooster, dog and boar.

Each year is represented by a zodiac animal. What year were you born? Find your year on the poster and discover your zodiac animal!