区のののの







Students at Saiki Children's Day 2015 Photographer: D. Paddick

GLADSTONE REGIONAL ART GALLERY & MUSEUM Hosted by the

designated times between School groups arrive at

10AM - 1PM FRIDAY 27 MAY 2016

Available to the public: 27 MAY - 4 JUNE 2016

School bookings are essential: F: 4972 9097 P: 4976 6766

E. gragm@gladstonerc.gld.gov.au

on Japan's centuries old annual Children's Day, offering the Gladstone Region's children a glimpse into the lives of their Japanese peers, through a variety of FREE self-guided interactive activities. A Gladstone Saiki Sister City Advisory Committee initiative, modelled

GLADSTONE REGIONAL ART GALLERY & MUSEUM OPEN 10am - 5pm, Monday to Saturday. FREE Entry Chr Goondoon & Bramston Sts, Gladstone QID 4680 http://gallerymuseum.gladstonerc.gld.gov.au







apanese Lalligraphy



Saiki Children's Day 2016

The art of handwriting has been popular in Japan since the **Heian period**.

It was originally used to record Buddhist prayers and famous sayings and poems.

The first characters developed from simple drawings. Gradually the drawings advanced and became the characters that are used today.

Let's try

Japanese Calligraphy

Collect a paper bag and select which Japanese word or phrase you would like to write.

Copy the Japanese Characters onto the outside of your paper bag using the brush calligraphy pens. Remember to be gentle with the calligraphy pen.



Once finished. Write your name on the outside of the paper bag.

Japanese Character Ideas:




"Person"

"Life"

"Middle"

"White"

Origami



Origami is the traditional Japanese art of paper folding. Originating in the 17th century, it has since evolved into a modern art form.

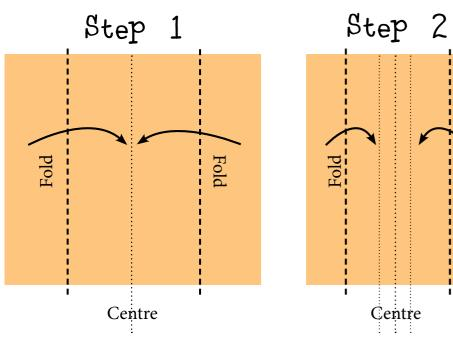
In general, designs begin with a square sheet of coloured paper.

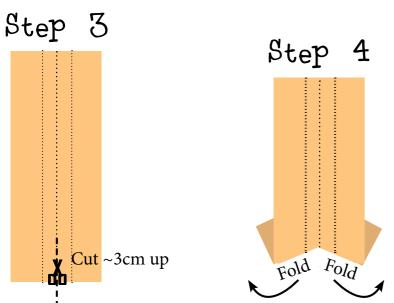
The goal is to transform a flat sheet of paper into a finished object through folding and sculpting techniques, to create an intricate design.

Let's make

Origami Paper Dolls

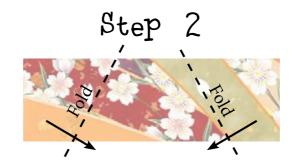
The pants:



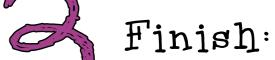




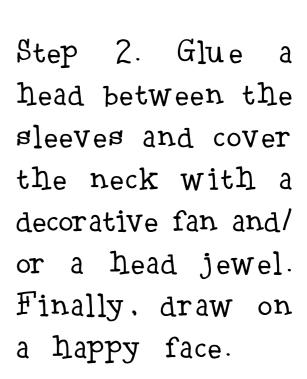






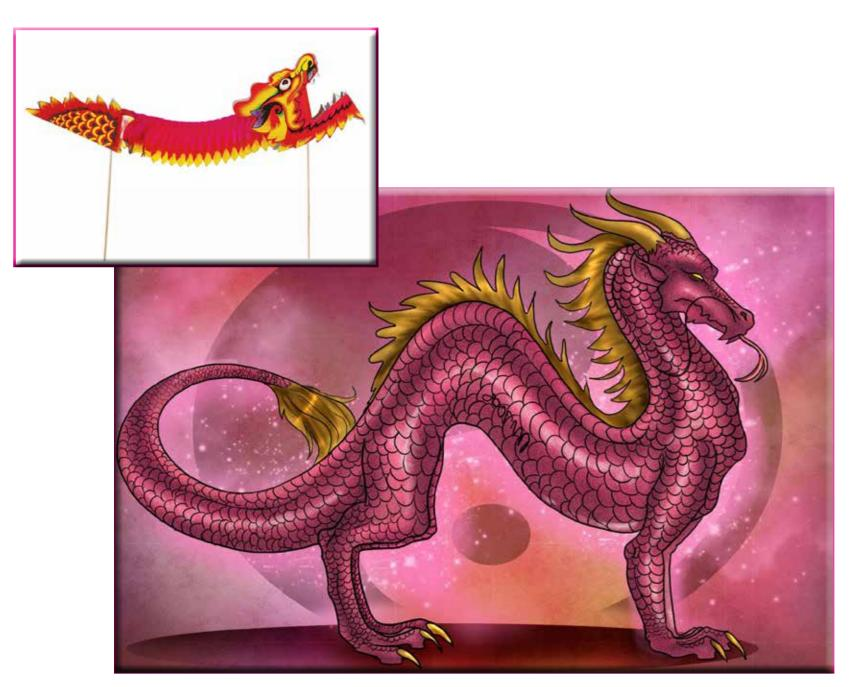


Step 1.
Glue pants
inside the
coat fold.
like this:





Japanese Dragons



Saiki Children's Day 2016

Japanese dragons ('Nihon no ryu') are diverse legendary creatures in Japanese mythology and folklore.

The stories about these creatures combine native legends with imported stories about dragons from China, Korea and India.

Myths about dragons living in ponds and lakes near temples are widespread.

They are typically described as large, wingless, snake-like creatures with clawed feet.

Let's fold Concertina Dragons

Collect a paper body and fold it into strips, back and forth until it becomes a concertina.


Cut around the outside of a paper head and tail and then glue them to either end of the concertina body.

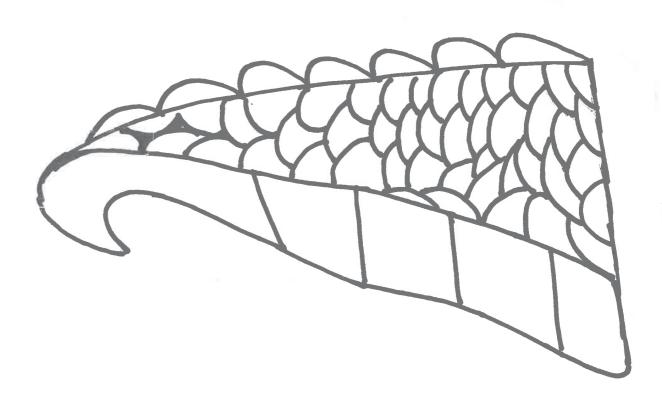
Decorate the head and tail with bright colours.

Make your dragon dance by attaching ice cream stick handles under the head and tale.










Taiko Drumming







Saiki Children's Day 2016

'Taiko' are a broad range of Japanese percussion instruments.

There is archaeological evidence that supports taikos were present in Japan during the 6th Century Kofun Period.

Taikos are **used** at many Japanese events, festivals and religious ceremonies, as well as during theatrical and concert performances.

Bachi' are the sticks used specifically for taiko performances and are slightly thicker than a typical drum stick.

et's attend a Taiko Drumming Workshop

Line up to attend a Taiko workshop, but please, no pushing.

While in the workshop, remember to use your listening ears and be careful with other people's belongings.



Afterwards, don't forget to say "THANK YOU!" or "ARIGATOU" ('Thanks' in Japanese).



Kimonos

The kimono is a Japanese traditional garment.

Pronounced "Kim-in-o"

The word "kimono", literally means a "thing to wear" (ki "wear" and mono "thing").

Kimono are wrapped around the body, always with the left side over the right and secured by a sash called an obi, which is tied at the back.

Kimonos are worn by women and men.


Kimono

Please line up and wait until there is a free Kimono for you.

Put your arms through the sleeves like a jacket and then wrap the extra material around your middle. Remember to wrap it so the left side goes over the right.



Finally secure the material with an obi (sash) by tying it at the back.



Don't forget to help others and say "THANK YOU!" or "ARIGATOU" ('Thanks' in Japanese).

Sumo Wrestlers







Sumo wrestling is the most ancient sport in Japan.

The object is to make the opponent touch the ground with a part of his body other than his feet, or fall out of the ring.

Shinto rituals (beliefs and mythologies) play an important part in Sumo ie. A wrestler must wear his hair and belt in a particular way.

Saiki City has a very famous Sumo wrestler.

His name is **Yoshikaze**. He is 175cm tall and weighs 140kg.

Saiki Children's Day 2016

Let's make

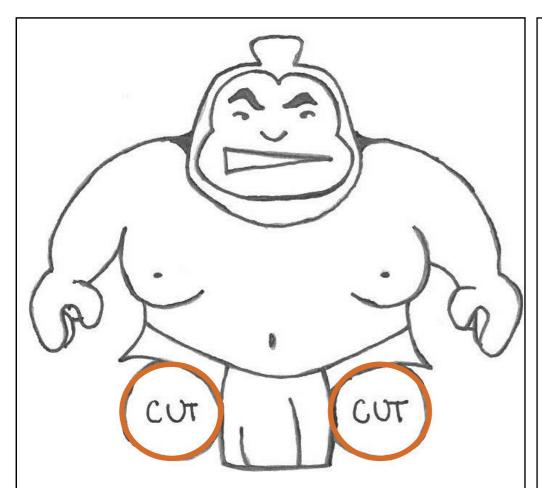
Sumo Wrestler Finger Puppets

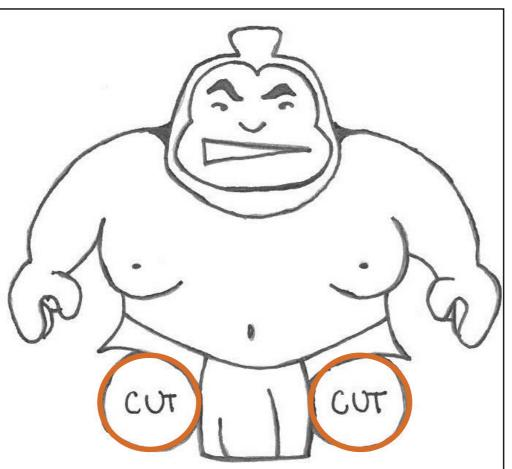
Using scissors, carefully cut around the outside edge of your Sumo Wrestler finger puppet.

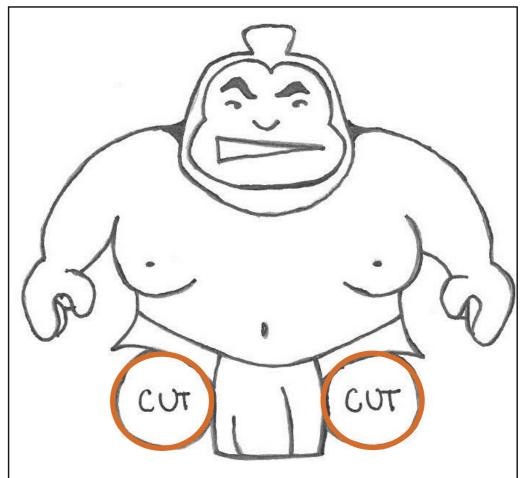
Use the hole punch to cut large circles for the finger holes of your puppet.

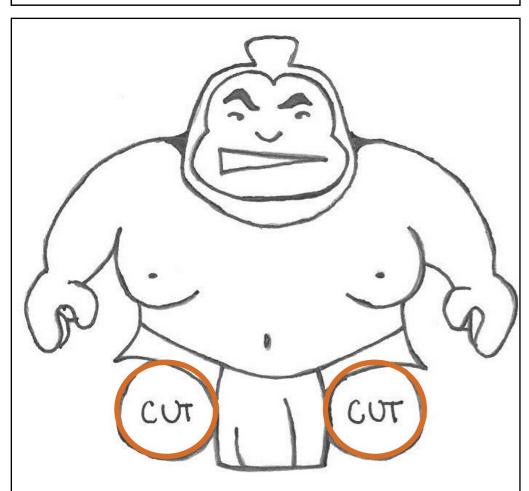
Decorate your finger puppet with bright colours.

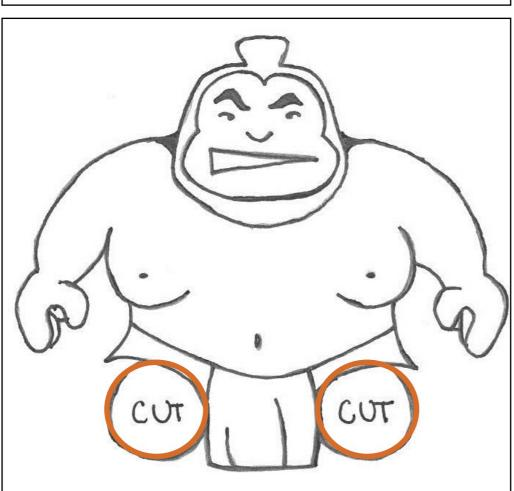
Put your middle and index fingers through the leg holes and verse your friend in a Sumo Wrestle!

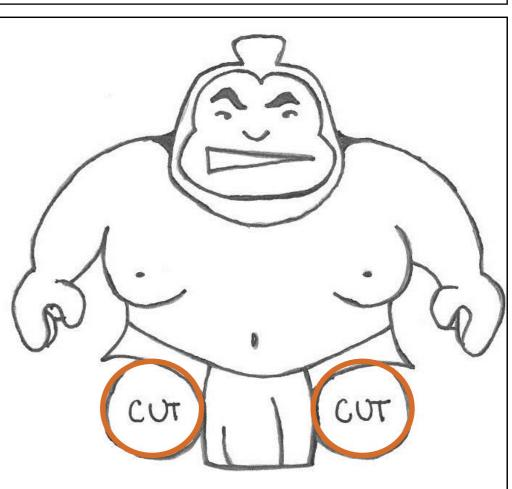













Templates

Quiet Space

Try reading a Japanese book



Karate Headbands



Karate is a form of martial arts and was developed in Japan involving specialised techniques as a form of skilled fighting.

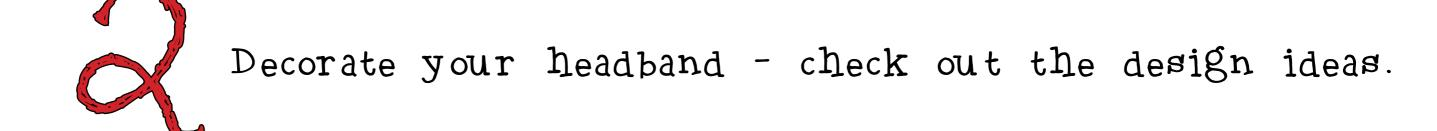
Today, Karate is practiced for self-perfection, for cultural reasons, for self-defence and as a sport.

The headbands worn by martial artists are called **Hachimaki**.

Let's make


Karate Headbands

Get a blank strip of calico (approx 90cm long X 5cm wide).




Tie your headband to your forehead!

Ideas:



Hissho
Determination to win



lchiban
Number 1!



OOKON
Fighting Spirit



lihon Japan

The Bullet Train



The "Shinkansen" is a network of high-speed railway lines in Japan.

The English name "Bullet Train" is a literal translation of the Japanese **nickname** given to the project when it was first discussed in the **1930s**.

Japan was the first country in the world to build a dedicated railway line for high-speed travel.

Maximum speed: 320 km/h

The Shinkansen has transported more passengers than any other high-speed rail line, ever.

Let's make a

Paper Bullet Train

Carefully cut around the edges of a paper Bullet Train template.

Wrap the cut-out around a paper roll and tape in place. Fold over and around the nose section and tape that in place underneath too.



Use the left over paper to draw and create 'Paper Passengers' for your Paper Bullet Train.

